

S054S

BASE CABINET DIMENSIONS

54" W x 21.5" D x 34.5" H

FEATURES

- Solid wood frame & plywood panels
- Dovetail drawers and joints
- Soft closing doors & drawers

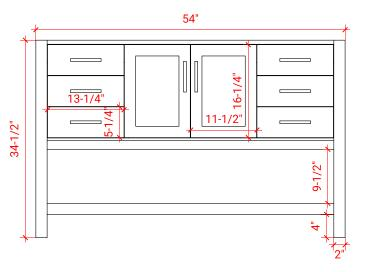
HARDWARE FINISHES



Satin Diass Satin Dia

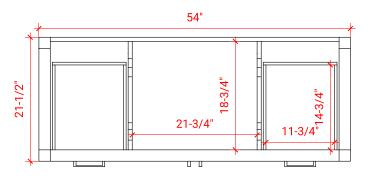


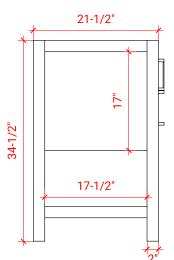
SIDE VIEW

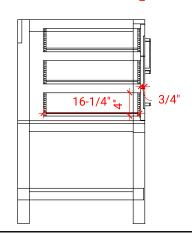




FRONT VIEW











OVERALL DIMENSIONS

55" W x 22" D x 0.75" H

COUNTERTOP OPTIONS



Carrara Marble CW2-055S-OVL-CT

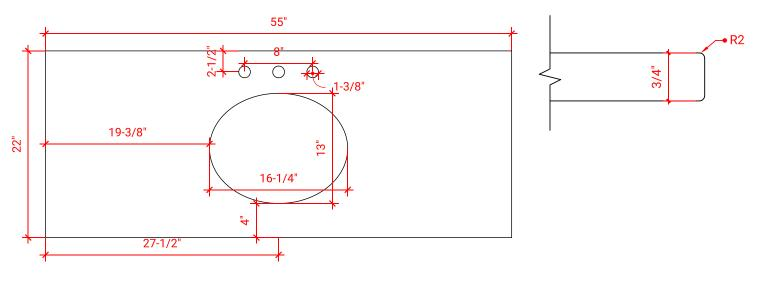
COUNTERTOP PLAN VIEW

FEATURES

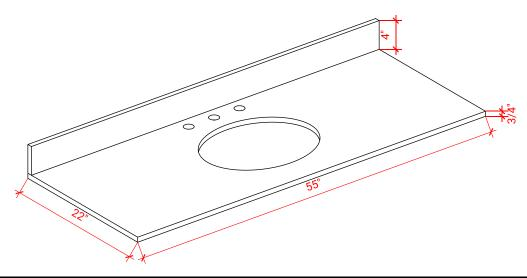
- Solid countertop with mitered edges & seams
- Undermount white oval sink
- Pre-drilled for 8" widespread faucet

INCLUDED

- Countertop
- Matching Backsplash
- Sink



THREE DIMENSIONAL COUNTERTOP VIEW





EDGE SIDE VIEW