

F061D



BASE CABINET DIMENSIONS

60" W x 21.5" D x 34.5" H

FEATURES

- Solid wood frame & plywood panels
- Dovetail drawers and joints
- Soft closing doors & drawers

HARDWARE FINISHES



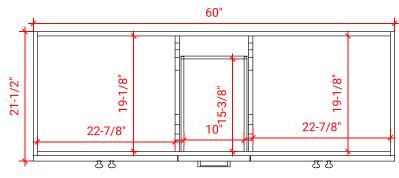
AVAILABLE COLORS



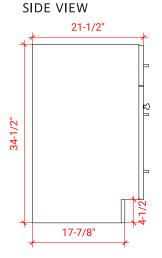
60"

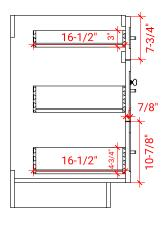
PLAN VIEW

FRONT VIEW



WWW.ARIELBATH.COM







OVERALL DIMENSIONS

61" W x 22" D x 1.5" H

COUNTERTOP OPTIONS





Carrara Marble CW-061D-OVL-CT

White Quartz WQ-061D-OVL-CT

COUNTERTOP PLAN VIEW

FEATURES

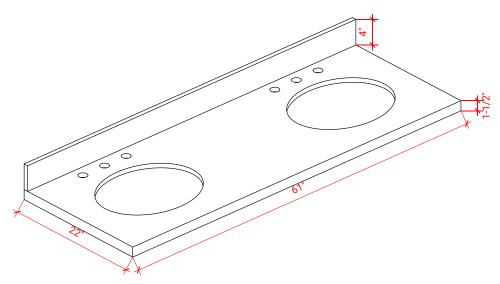
- Solid countertop with mitered edges & seams
- Undermount white oval sink
- Pre-drilled for 8" widespread faucet

INCLUDED

- Countertop
- Matching Backsplash
- Sink

61" 1-3/8" 2 煮 \bigcirc • R2 A 1-3/8" 3/4" 1-1/2" 4-1/2' 22" 4-1/2' δ 3 3/4" 16-1/4" 16-1/4" 4 ₹+ 12-3/4 12-3/4

THREE DIMENSIONAL COUNTERTOP VIEW





EDGE SIDE VIEW