

# F037S-L



# **BASE CABINET DIMENSIONS**

36" W x 21.5" D x 34.5" H

## **FEATURES**

- Solid wood frame & plywood panels
- Dovetail drawers and joints
- Soft closing doors & drawers

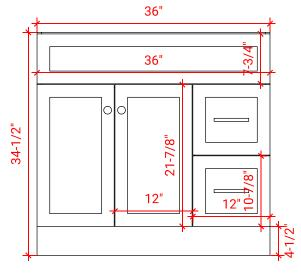
# HARDWARE FINISHES



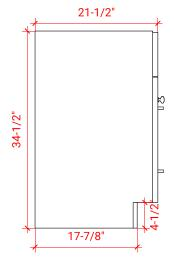
## **AVAILABLE COLORS**

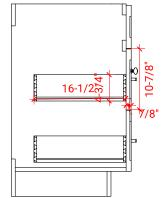


#### FRONT VIEW

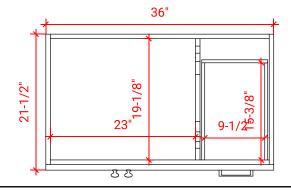


# SIDE VIEW





#### PLAN VIEW



# 37" LEFT OFFSET RECTANGLE SINK THIN COUNTERTOP



## **OVERALL DIMENSIONS**

37" W x 22" D x 0.75" H

# **COUNTERTOP OPTIONS**



Carrara Marble CW2-037S-L-REC-CT

## **FEATURES**

- Solid countertop with mitered edges & seams
- Undermount white oval sink
- Pre-drilled for 8" widespread faucet

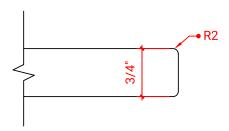
#### **INCLUDED**

- Countertop
- Matching Backsplash
- Sink

#### **COUNTERTOP PLAN VIEW**

# 

#### **EDGE SIDE VIEW**



#### THREE DIMENSIONAL COUNTERTOP VIEW

