

W049S



BASE CABINET DIMENSIONS

48" W x 21.75" D x 18" H

FEATURES

- Solid wood frame & plywood panels
- Dovetail drawers and joints
- Soft closing doors & drawers

HARDWARE FINISHES

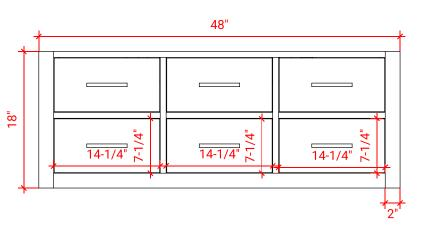


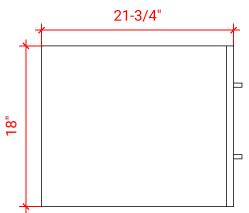
el Satin Brass Satin Bia

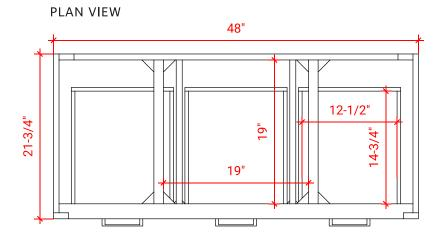
AVAILABLE COLORS

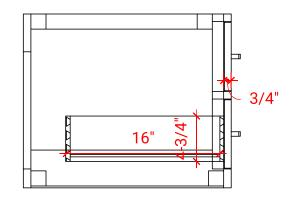


SIDE VIEW











FRONT VIEW



OVERALL DIMENSIONS

49" W x 22" D x 1.5" H

COUNTERTOP OPTIONS





Carrara Marble CW-049S-OVL-CT

White Quartz WQ-049S-OVL-CT

COUNTERTOP PLAN VIEW

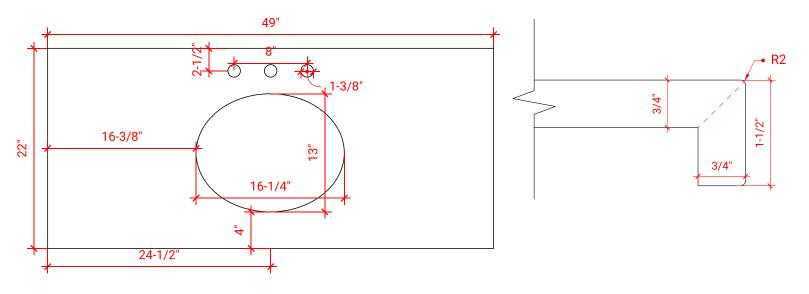
FEATURES

- Solid countertop with mitered edges & seams
- Undermount white oval sink
- Pre-drilled for 8" widespread faucet

EDGE SIDE VIEW

INCLUDED

- Countertop
- Matching Backsplash
- Sink



THREE DIMENSIONAL COUNTERTOP VIEW

